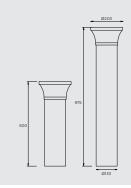
## **GLOBO**



**GLOBO** series serves as an exceptional luminaire for urban settings, suitable for both new construction projects and retrofit applications. This versatile bollard light is available in heights of 0.5M and 1M.

- 360° Coverage and visual comfort.
- High lumen output efficiency, up to 130lm/W.
- The housing is made of 100% aluminum alloy.
- Outdoor powder coating for anti-corrosion.
- Easy to maintain.
- Robust design with IK10 protection.



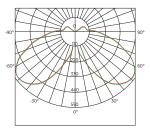
IP66	IK10	220-240V	5 YRS Warranty	14/25 WATTS
Upon reque	st			
1-10V	DALL			

## PHYSICAL

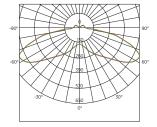
Body	Aluminum alloy	
Finish	Powder Coated	
Dimensions	Ø133xH975mm	
	Ø133xH500mm	
OPTICAL		
Diffuser	Clear Polycarbonate (Milky PC cover available)	
Light distribution	Assymetric	
ELECTRICAL		
Lamp	LED	
Color Rendering	>80	
Color Temperature	3000K-4000K-5000K	
Gear	Electronic included   50-60Hz 220-240VAC Non-Dimmable Driver 1-10V dimming or DALI on request	
Operating Temperature	-30°C ~ + 45°C	
Humidity	10% ~ 90%RH	

Range Power(\	MILKY PC COVER	Lumen(lm) CLEAR OPTIC LENS
EQUILIBRIUM 1 14W	1400lm	1820lm
EQUILIBRIUM 2 25W	2500lm	3250lm

## **AVAILABLE OPTICS**



MILKY PC COVER LOW GLARE



CLEAR OPTIC LENS

## **ORDERING CODE**

 SERIES NAME
 PRODUCT RANGE
 CCT
 OPTICS
 CONTROL

 GLOBO
 1
 30 3000K
 M MILKY C CLEAR
 1 ON-OFF 2 1-10V

 50 5000K
 2 1-10V
 3 DALI